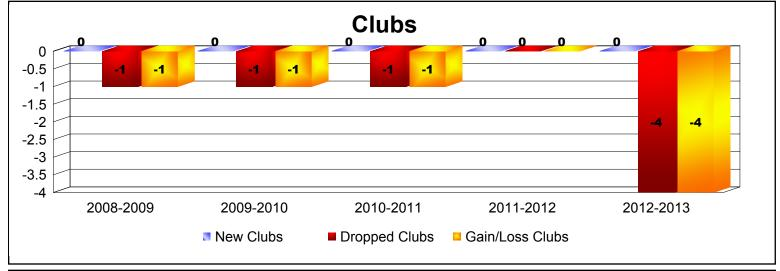
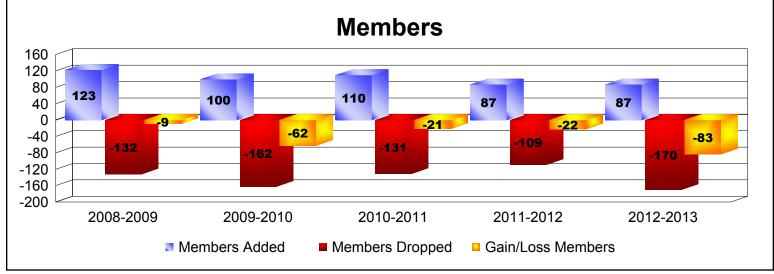
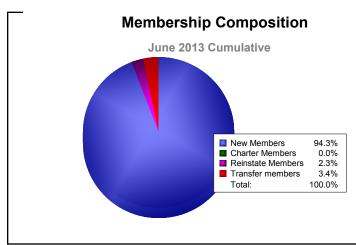
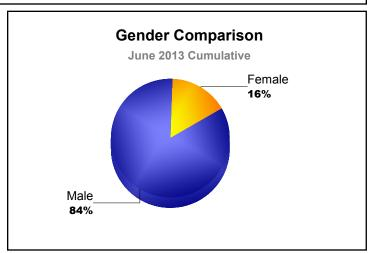
District 5M 3 As of June 2013 Cumulative

Year	New Clubs	Dropped Clubs	Gain/ Loss Clubs	New Members	Charter Members	Reinstate Members	Transfer Members	Total Member Added	Total Members Dropped	Gain/ Loss Members
2008-2009	0	-1	-1	111	0	7	5	123	-132	-9
2009-2010	0	-1	-1	89	0	8	3	100	-162	-62
2010-2011	0	-1	-1	97	0	2	11	110	-131	-21
2011-2012	0	0	0	83	0	4	0	87	-109	-22
2012-2013	0	-4	-4	82	0	2	3	87	-170	-83
Average	0	-1	-1	92	0	5	4	101	-141	-39









MBR0065 Page 1 of 1 9/12/2013 11:21:14AM